Diploma in Photography Capture Pictures Perfectly







shawacademy

About Us

William Eames

M.F.A (Hons.) Photography B.A. (Hons.)Photography 15+ Years Experience





The Team



Get Skilled. Get Ahead

SHARE To Get Your Bonus Video



Video 3 is: 5 Compositional Tips and Tricks

Get Involved in the Shaw Academy Global Community



Share Your Wisdom

Help your fellow students by answering questions and engaging in conversations on your Course Bonus Videos

Lesson 5

AGENDA

• Course Agenda

- Camera vs. Human Vision
- Exploring the scene/subject

shawacademy

• Compositional Techniques

- Summary
- Course Interaction
- Q&A

Why learn about composition?

Communication of your vision

Fully utilizing creative abilities

Take full advantage of the subject and its potential

Why learn about composition?

Develop Compositional Skills/ Techniques

Expand Our Visual Awareness

Develop and Broaden Compositional Vocabulary

Expansion of Knowledge and Skills






What is Composition?





Camera Vs Human Vision



Camera Vs Human Vision










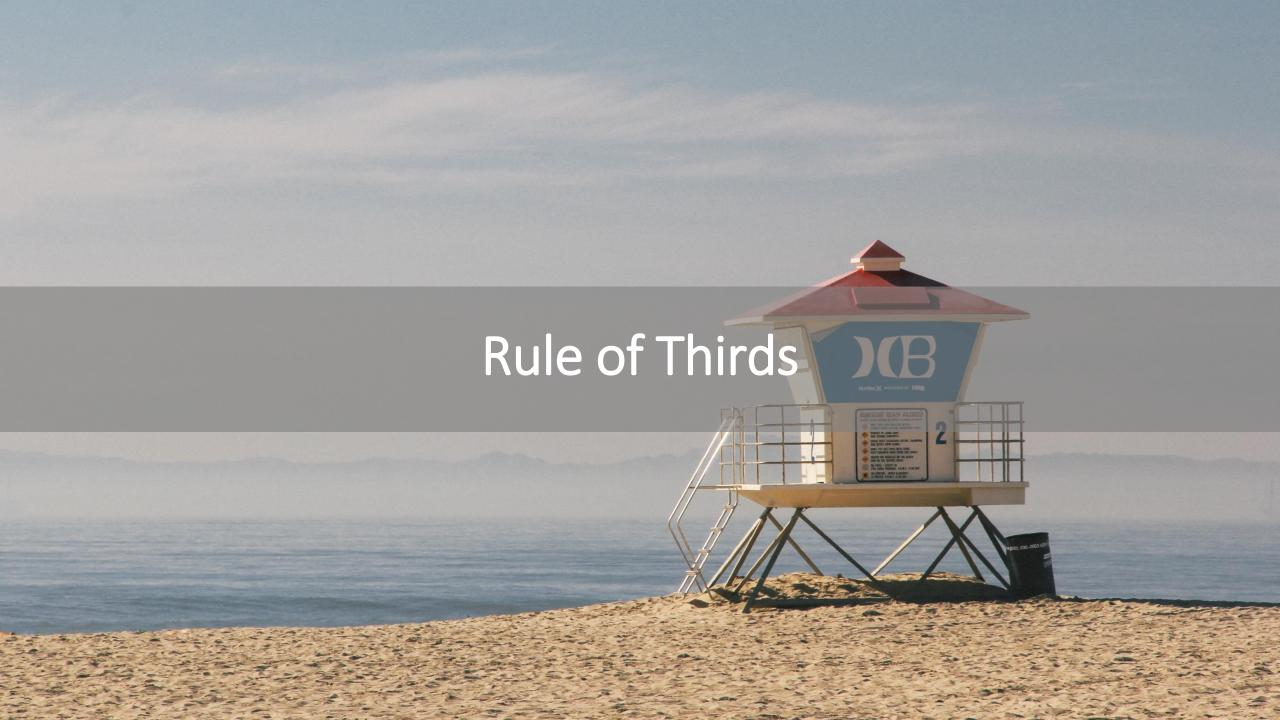
























Balance

and the








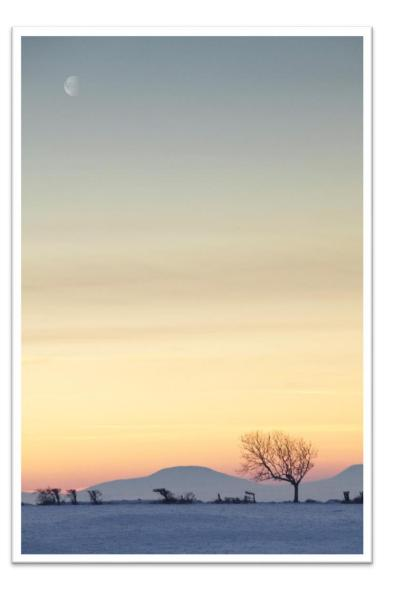









Balance



Balance





















Simplicity



Simplicity



Simplicity

Summary

- ✓ New Compositional Skill & Techniques
- ✓ Importance of Visual Awareness
- ✓ Development of Compositional Vocabulary
- ✓ Importance of Expanding Skills and Knowledge

Congratulations you have just completed Lesson 4

Attend all of the lessons live to ask Questions in real time and benefit the most!!

We're here to help, so contact us anytime! photography@shawacademy.com

Weekly Challenge


Leave Feedback and Post Images Weekly Challenge
✓ A photo with a particular
Shutter Speed to control motion Or A particular Merture to control depth of field

#shawphoto

www.facebook.com/shawacademy

@shawacademy





Your Next Lesson

Lesson 5

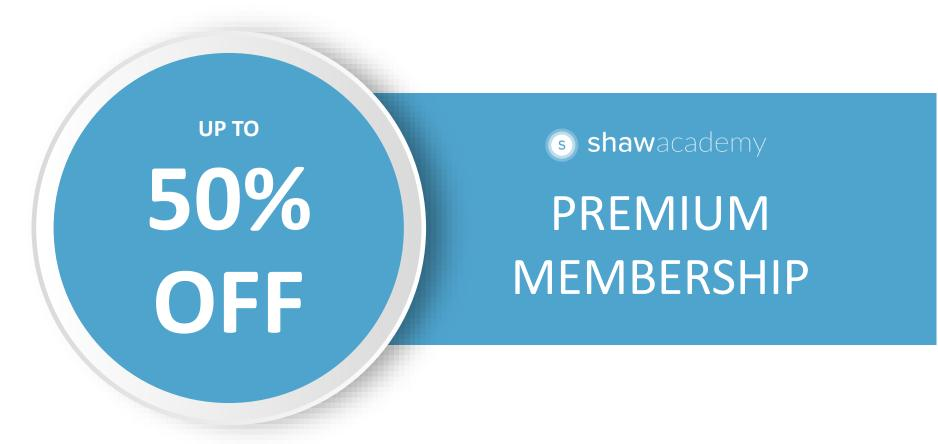
Lesson 5

- The next session is "How much Light is Enough"
 - Stops
 - The Light Meter
 - Exposure Compensation

• Attend all of the lessons LIVE and your knowledge will grow



UPGRADE & UPSKILL NOW



EXCLUSIVE TO THIS MONTHS STUDENTS



PREMIUM MEMBERSHIP

shawacademy

50+ Courses

Access to all Foundation and Advanced Level Courses



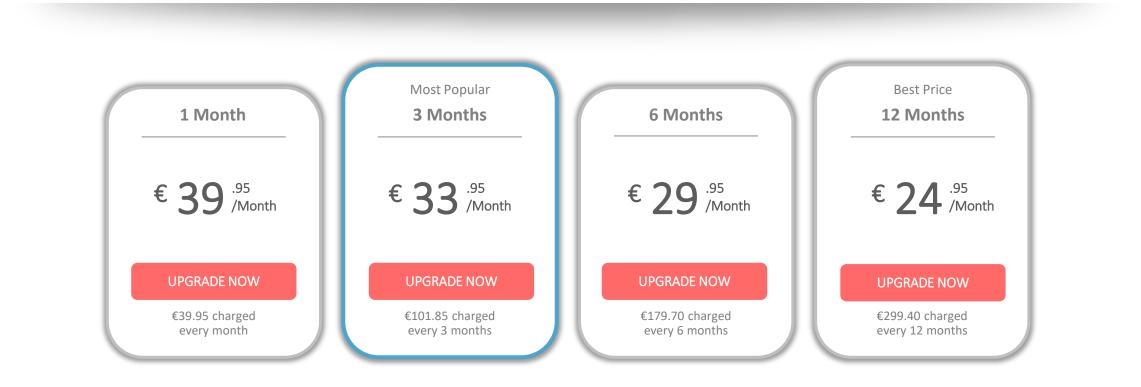
EXCLUSIVE TO THIS MONTHS STUDENTS





UPGRADE & UPSKILL NOW

30+ Currencies Available – Click the UPGRADE button to see yours



Up to 50% OFF OFFER ENDS April 30th

PREMIUM MEMBERSHIP





PREMIUM MEMBERSHIP


UPGRADE TODAY

EXTRA PREMIUM DAYS

Extra days for early upgrades



Get The Best Results



Unlock the Rest of Your Course Tool Kit





Powerful Enhancements STARTS MAY 9TH!

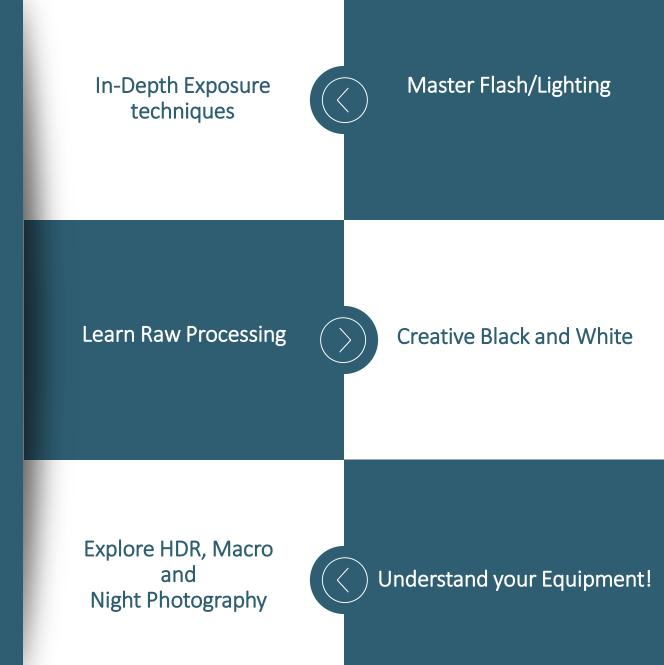
Week 1: Camera Raw Processing and Editing Week 2: Seeing in Black & White Week 3: Creating Black & White Images Week 4: High Dynamic Range - HDR

Creative Techniques

Week 1: Low Light and Night Photography Week 2: Macro Week 3: Advanced Lens techniques Week 4: Colour Theory and Management

Mastering Light

Week 1: The Histogram Week 2: Mastering Metering Modes Week 3: Flash Photography Week 4: Studio Flash and Shaping Light





UPGRADE & UPSKILL NOW

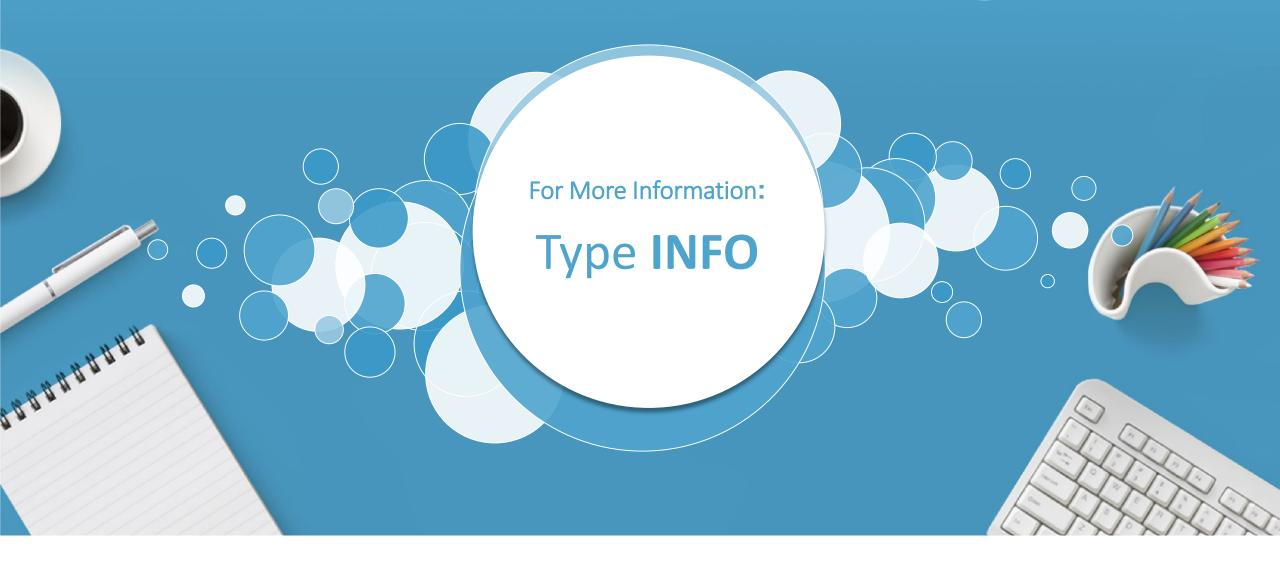




Be The First To Achieve Your Goals!!

LIMITED PLACES





Offer Ends on Sunday, April 30th



Reserved Adv. Course

Access to All Courses

Premium Support

Free E-Diplomas

Free Tool Kits

No Contracts – Cancel Anytime

QUESTION TIME

See you back for Live Lesson 5 How Much Light is Enough?





@shawacademy Email: photography@shawacademy.com